



Unique Innovations That Make zEnterprise Superior



Today's agenda

| 9:15am | Unique innovations that make zEnterprise superior |
|---------|---|
| 10:15am | Business analytics on the ultimate data platform |
| 11:15am | Advantages of a private cloud on zEnterprise |
| 12:00pm | Lunch |
| 1:00pm | Is your enterprise ready for the mobile revolution? |
| 2:00pm | Mainframe skills - the myths and the reality |
| 3:00pm | The enterprise server for the 21st century |



Fifty years ago, IBM introduced the first mainframe computer...



System 360 - April 7, 1964

It was revolutionary...

It was innovative...

It changed the world!



It helped put men on the moon...

us from the day we were born...





It changed the way we live and work...



Source: IBM



Fifty years ago, IBM introduced the first mainframe computer...



System 360 – April 7, 1964

It is still revolutionary...

It is still innovative...

It is still changing the world!

NO!!
IBM continues
to invest \$BILLIONS
in mainframe
technology

5150 – c.1981



Customer demand and technical leadership have lead to continuous re-invention of the mainframe

Hardware carry-forward + continuous application compatibility

- 24-bit addressing (32-bit architecture)
- 1 or 2 cores
- 16MB storage
- 24K core memory



 VM operating system

- 24-bit or 31-bit virtual addressing
- Fully integrated monolithic memory
- 256 channel architecture
- Virtual storage



· MVS, IMS, CICS, and DB2

- CMOS processors
- More than 1,000 MIPS
- Parallel sysplex
- Enterprise Systems Architecture (ESA)




- Specialty engines
- Hardware-assisted compression and encryption
- · Decimal floating point
- 64-bit superscalar architecture



WebSphere

- zEC12: up to 120 cores, 5.5GHz speed, 78,000+ MIPS
- zBC12 for mid-range
- Hybrid computing with zBladeCenter Extension and zManager
- RAIM, Transactional Memory



 Rational Development & Test

zEnterprise

S/370 1964

1990

S/390

2000

zSeries

2010

S/360

1970



The IBM zEnterprise server – ready for the business challenges of today and the future



IBM zEnterprise EC12




IBM zEnterprise BC12

- The most available and secure platform commercially available
- Supports today's newest workloads
 - Data and analytics
 - Cloud
 - Mobile
- A multi-architecture platform for hybrid workloads
- Lowest total cost of ownership for most enterprise workloads

Let's look at some of the key mainframe innovations...



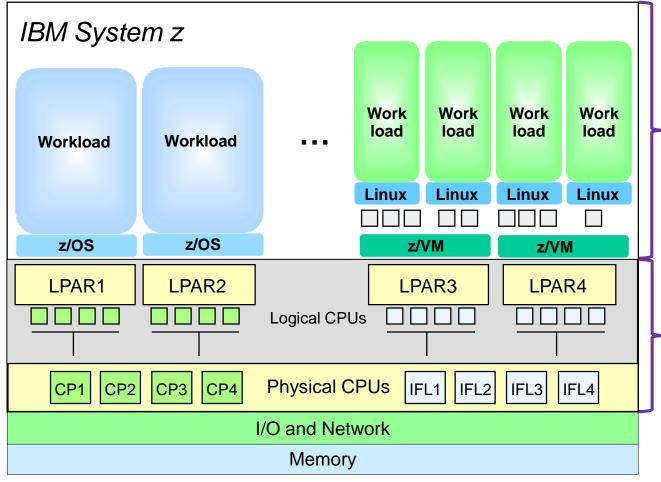
The IBM mainframe was the world's first virtualized server



- Shared-everything design
- Virtualization built into the microcode
- Thousands of virtual guests
- Near 100% utilization
- Ideal choice for cloud deployments



IBM System z virtualization is built-in, not added-on, to give the best workload isolation



z/VM – a software virtualization hypervisor layer supporting 1,000s of Linux guests; up to 32 physical IFLs per z/VM LPAR

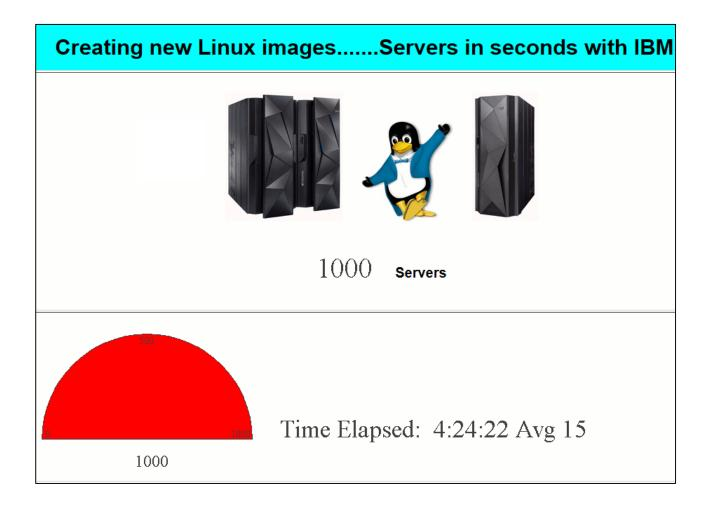
PR/SM – virtualization hypervisor layer in firmware; each LPAR is 1 operating system; workloads in LPARs are completely isolated

Shared-everything architecture

Hardware-enforced isolation: 10% of circuits support virtualization

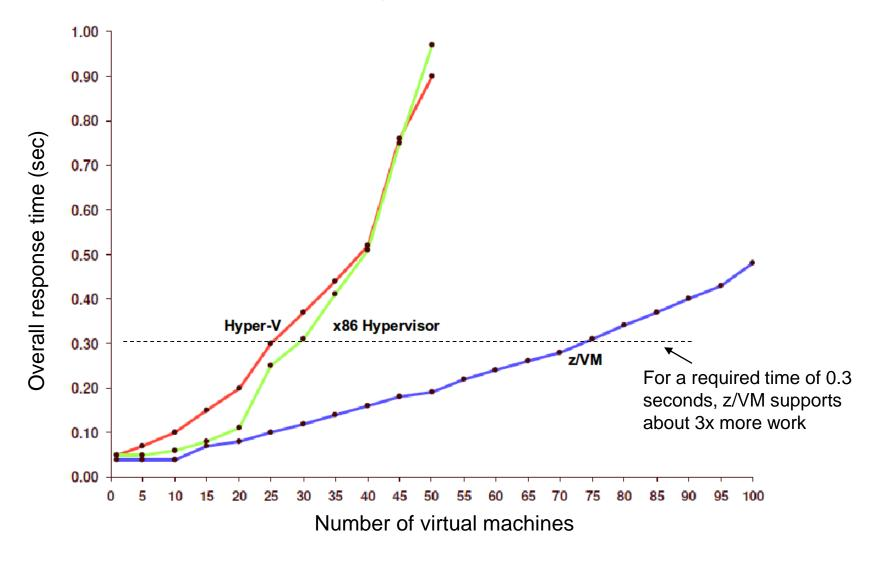


DEMO: How many virtual machines can zEnterprise create?





Compared to leading distributed hypervisors, z/VM demonstrates better scalability





A unique zEnterprise feature not found on other servers is the I/O subsystem

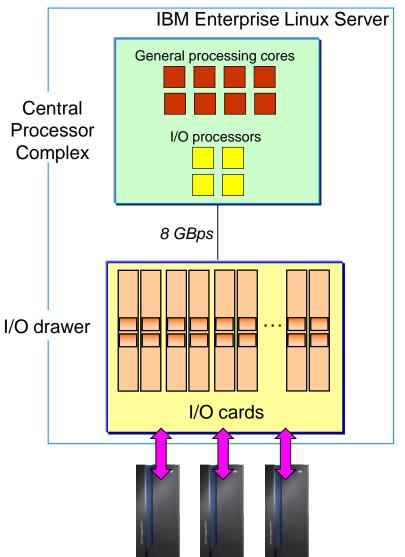
Virtualization I/O Subsystem

- Reduces CPU usage by offloading I/O overhead
- Reduces number and cost of software licenses
- Improves I/O performance for batch and high performance OLTP
- Allows introduction of new facilities into existing I/O subsystem

13



zEnterprise includes special processors dedicated to driving I/O

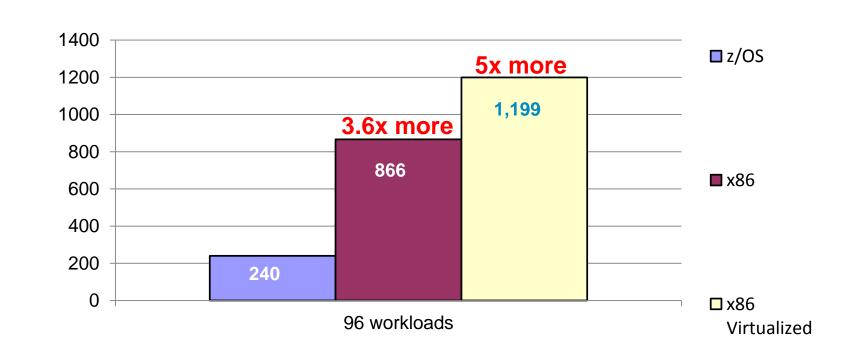


- I/O processing logic is offloaded to special processors
 - Isolates general processing cores for business logic
- I/O processors manage Logical I/O Channel Subsystem
 - Determines optimal physical I/O path to be used
 - Delivers optimized I/O efficiency
- Dedicated I/O subsystem is excellent for high I/O workloads, such as Batch and OLTP
- Intel servers have no dedicated I/O subsystem



In comparison tests of I/O load capacity, Intel times were significantly slower



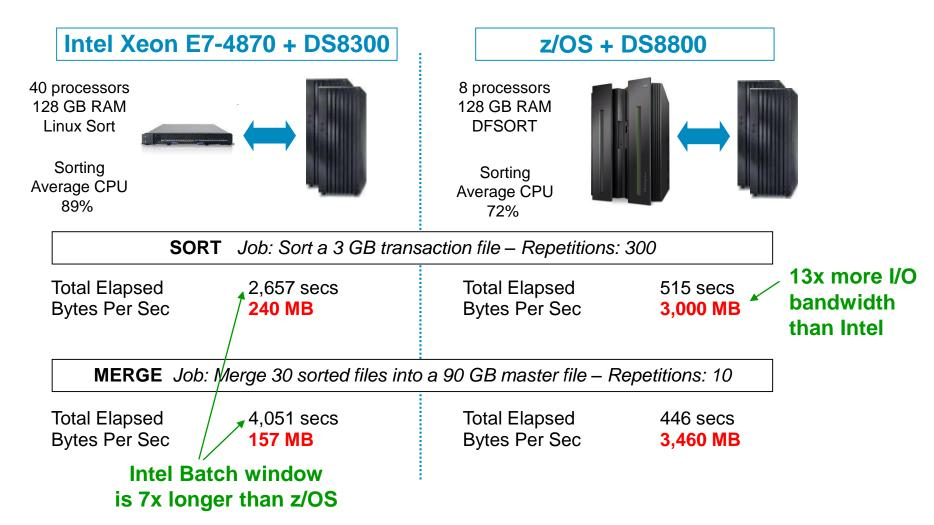


Performance comparison test of an I/O intensive workload with identical enterprise class storage. zEC12 had 8 core. Westmere EX server had 40 core @2.4GHz. Each system connected via 4 x 8Gb links to DS8800. zEC12 running against 8 SSD DASD CKD volumes. Intel server running against 8 SSD LUNs FB volumes. Note: Storage limitations came into effect at workload counts greater than 96.

Source: IBM CPO



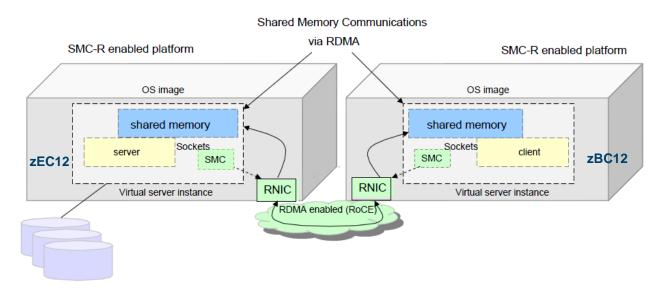
Batch workloads take advantage of zEnterprise capability to support high I/O capacity



Source: IBM Internal Study. Intel system was constrained by CPU. Differences in storage device was not a factor in testing. Results may vary based on customer workload profiles/characteristics.



IBM continues to innovate with new PCIe features – Shared Memory Communications (SMC-R) introduced in 2013



Network latency reduced up to 80%*

- 10GbE RDMA over Converged Ethernet (RoCE) Express card
- Helps reduce latency and CPU resource consumption
- Runs over TCP/IP across z/OS systems
- Can be used seamlessly by any z/OS TCP sockets-based without any changes

^{*} Based on internal IBM benchmarks of modeled z/OS TCP sockets-based workloads with request/response traffic patterns using SMC-R vs. TCP/IP. The actual throughput that any user will experience will vary.



Parallel sysplex gives zEnterprise continuous availability with near linear scalability

Virtualization

I/O Subsystem

Parallel Sysplex

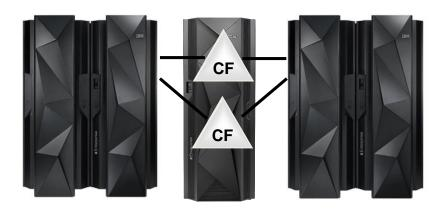
- Optimized to support IBM middleware
- Provides a single image across the cluster
- Centralized design optimizes data sharing
- Enables near-infinite elasticity



zEnterprise parallel sysplex clusters provide unmatched processing power and availability




- Clustering driven by specialty engines (Coupling Facility)
- Presents a single system image of a z/OS workload
- Potentially 2.5M MIPS per 32-way cluster*



Single System Sysplex

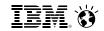
*Equivalent to about 240 of the largest Oracle servers



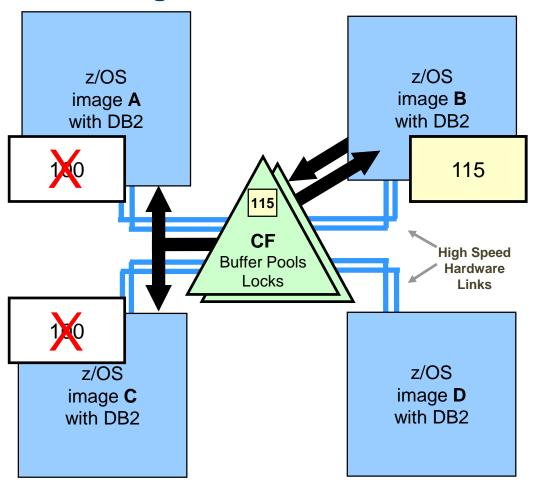
Cross Connected Servers with internal Coupling Facilities

External Coupling Facility (Can be different class server)

- Enables rolling updates
- Supports continuous access to business services and data – from anywhere, at anytime
- Designed for 99.999% availability



zEnterprise's centralized Coupling Facility permits efficient lock and cache management in DB2



A and C have data in local buffer pool without locks

- B registers page to CF and obtains write lock
- 2. B updates data
- 3. B commits update

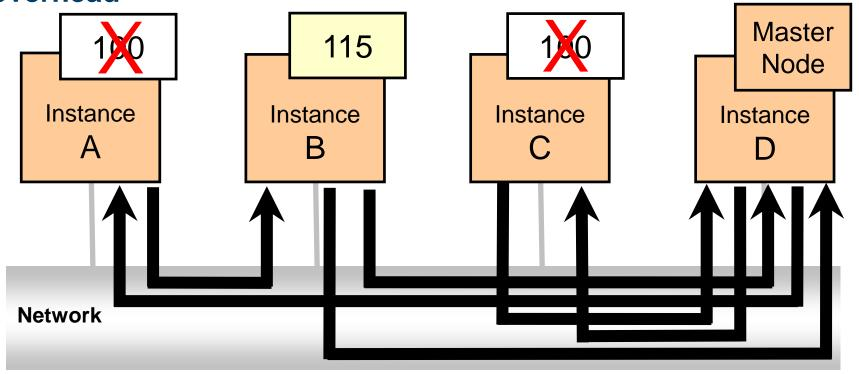
B caches update in group buffer pool

CF invalidates all cached copies without interrupting processors

Cache and locks are maintained with no inter-node disturbance!



Oracle RAC's distributed lock management design causes overhead



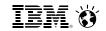
Lock assume

7. B updates local copy

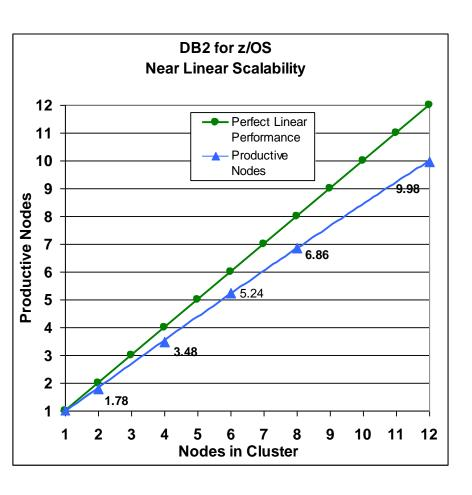
Inter-node connections:

6


In a cluster with 4 nodes, an update operation may need 6 network connections and two in-memory calls (not shown).



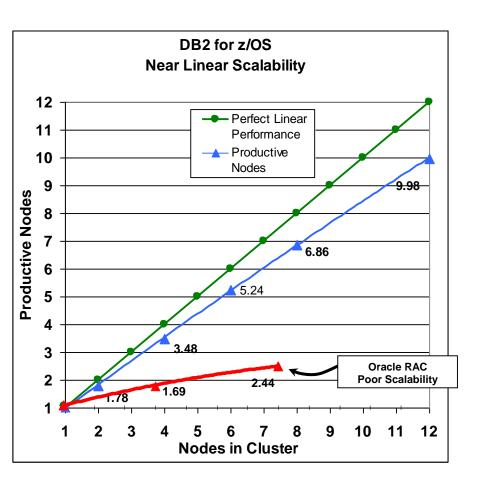
DB2 for z/OS in a parallel sysplex scales efficiently and transparently



- DB2 leverages unique Parallel Sysplex clustering design to achieve near linear scaling
 - No data partitioning required
 - No transaction routing required
 - No cluster awareness required in applications
- Elastic processing capacity
 - Applications are not tied to database partitioning schemes
 - Automatically balances workload across cluster



The only option for Intel-based servers is Oracle RAC



- Oracle RAC's lock and cache system is inefficient by design
 - Scaling RAC requires complex tuning and partitioning
 - Application partition awareness makes it difficult to add or remove nodes
- Published studies demonstrate difficult or poor scalability
 - Dell (shown in chart): Poor scalability despite using InfiniBand for RAC interconnect
 - CERN: Four month team effort to tune RAC, change database, change application
 - Insight Technology: Even a simple application on two node RAC requires complex tuning and partitioning to scale

Oracle RAC characteristics as shown in Dell RAC InfiniBand Study http://www.dell.com/downloads/global/power/ps2q07-20070279-Mahmood.pdf CERN (European Organization for Nuclear Research) http://www.oracleracsig.org/pls/apex/RAC_SIG.download_my_file?p_file=1001900 Insight Technology http://www.insight-tec.com/en/mailmagazine/vol136.html



The zEnterprise demonstrates "perfect" workload management

Virtualization

I/O Subsystem

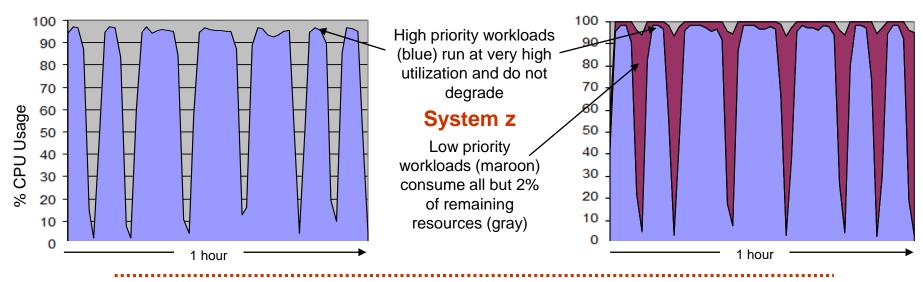
Parallel Sysplex

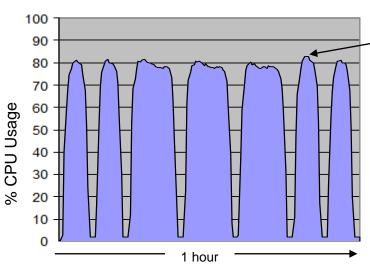
Workload Management

- Applies across all resources, not just CPU
- Ensures priority workloads meet service level agreements
- Cross platform
- Covers heterogeneous platforms



System z demonstrated perfect workload management and very high utilization – x86 hypervisor did neither

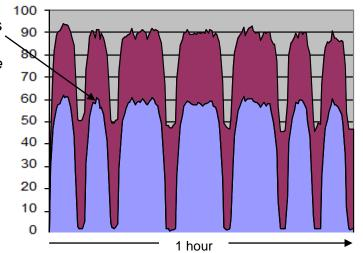




High priority workloads (blue) run at *less* high utilization and *degrade* when low priority workloads (maroon) added

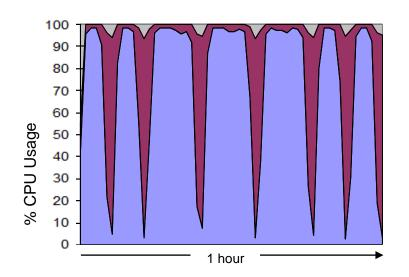
x86 hypervisor

Too much resource (gray) remains unused (22%)



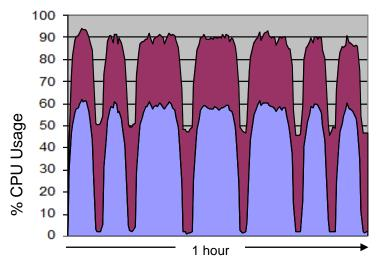


System z virtualization is much more efficient, and assures workload requirements are met



System z

- Perfect workload management
- Consolidate workloads of different priorities on the same platform
- Full use of available processing resource (high utilization)



Common hypervisor on Intel

- Imperfect workload management
- Forces workloads to be segregated on different servers
- More servers are required (low utilization)



zEnterprise easily manages mixed priority workloads and lowers costs

Which platform provides the lowest TCA over 3 years?





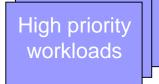


Virtualized on 3 Intel 40 core servers





\$15.9M (3 yr. TCA)



Low priority workloads

- IBM WebSphere 8.5 ND
- **IBM DB2 10 AESE**
- Monitoring software

High priority online banking workloads driving a total of 9.1M transactions per hour and low priority discretionary workloads driving 2.8M transactions per hour





z/VM on zFC12 32 IFLs

\$6.5M (3 yr. TCA)

59% lower cost

Consolidation ratios derived from IBM internal studies.. zEC12 numbers derived from measurements on z196. Results may vary based on customer workload profiles/characteristics. Prices will vary by country.



Only zEnterprise offers numerous options for optimizing workloads to reduce costs

Virtualization


I/O Subsystem

Parallel Sysplex

Workload Management

Workload Optimization

- Specific workloads can be moved to custom hardware
- Hybrid workloads supported by multi-architecture platform
- Reduces costs and improves price/performance ratio



Workload optimizations are achieved via special I/O cards

zEnterprise Data Compression (zEDC) introduced in 2013



- Compatible with current coprocessor-based compression
- Specifically designed for large amounts of bulk data
- Cost effective reduces CPU overhead, and storage overhead
- Optimizes cross-platform exchanges
 - Compatible with zlib compression an industry standard widely used across all platforms

Up to 4X data compression

Up to 118x reduction in CPU

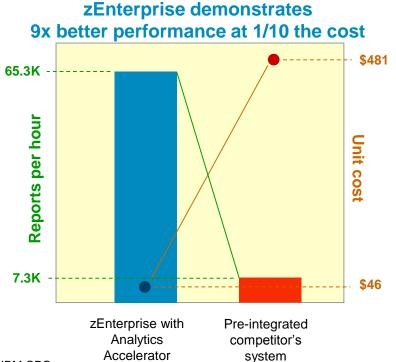
Up to 24x throughput improvement with zlib

Source: IBM



IBM DB2 Analytics Accelerator speeds up deep analytics queries

- A workload-optimized, blade-based appliance that runs queries in seconds versus hours
- Integrated with DB2 for z/OS, and transparent to applications
- Drives down the costs of data warehousing and business analytics





Source: IBM CPO



zEnterprise extends to support hybrid computing

zEnterprise BladeCenter Extension (zBX) and Unified Resource Manager (URM)

- Industry's first multi-architecture platform
 - zBX includes Power, x86, and accelerator blades
- URM extends System z governance extended to zBX blades
 - Provides resource and workload management across mainframe and blades
- Supports application integration with Microsoft Windows, Linux and AIX
- Greater opportunities for consolidation and simplification
- Consistent business controls across applications and platforms



zEnterprise BladeCenter Extension



zEnterprise – the most secure commercially available platform

Virtualization

I/O Subsystem

Parallel Sysplex

Workload Management

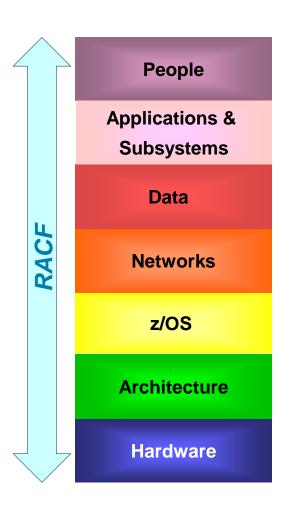
Workload Optimization

Security


- Highest commercially available EAL ratings
- Multiple encryption options
- Provides full function Public Key certificate authority
- APIs extend encryption services across the enterprise
- State of the art security monitoring



Resource Access Control Facility (RACF) provides security throughout the entire zEnterprise stack



- Tools, reporting, auditing
- Access control to all classes of resources
- Integrated into the operating system
- Provides Enterprise Identity Management
- Supports cryptographic services
- Supports digital certificates



Virtualized System z security is superior to other platforms and augmentation costs less

Security Natively Covered by Platform

| Security Level Description | IBM System z | x86 | Competitive UNIX |
|---------------------------------|-----------------|--------|---------------------|
| Normal corporate | 100.00% | 18.16% | 30.26% |
| Credit card processing involved | 99.00% | 11.04% | 18.28% |
| Banking | 94.00% | 5.26% | 10.22% |
| Healthcare | 100.00% | 3.24% | 8.51% |
| Research | 92.50% | 2.86% | 4.16% |
| Defense | 85.54% | 0.26% | 1.86% |

- On System z, most security requirements are standard
- Major security deficiencies exist on distributed platforms

Incremental Cost to Achieve Required Security

 Distributed platforms require considerable additional expense to achieve required security levels

| Security Level Description | IBM System z | x86 | Competitive UNIX |
|---------------------------------|-----------------|---------|---------------------|
| Normal corporate | 0.00% | 32.54% | 12.37% |
| Credit card processing involved | 2.32% | 46.27% | 29.53% |
| Banking | 2.07% | 51.31% | 26.58% |
| Healthcare | 0.00% | 67.26% | 35.89% |
| Research | 4.28% | 91.26% | 64.28% |
| Defense | 11.36% | 125.41% | 102.26% |

Source: "Tracked, Hacked and Attacked?"



zEnterprise's reliability, availability and serviceability are legendary

Virtualization

I/O Subsystem

Parallel Sysplex


Workload Management

Workload Optimization

Security

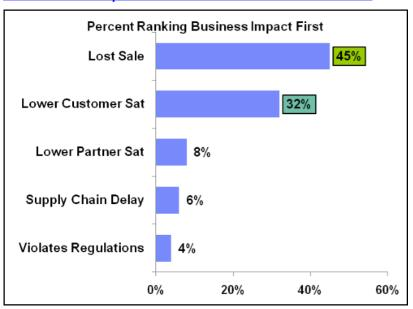
Reliability

- Comprehensive, multi-layered strategy for reliability and serviceability
- Supports large number of concurrent operations during maintenance
- "Five 9s" availability
- Lowest costs



Downtime seriously effects sales, revenue, customer satisfaction

Business Impact of 10 Minutes of Downtime



Source: IBM Customer Survey

Revenue Impact of Downtime per Hour

Figure 1 Cost of downtime by industry segment Average = \$2.7M

| Industry/Sector | Revenue/Hour |
|---------------------------|--------------|
| Energy | \$1,468,798 |
| Telecommunications | \$4,611,604 |
| Financial | \$8,213,470 |
| Information Technology | \$3,316,058 |
| Insurance | \$2,582,382 |
| Pharmaceuticals | \$2,058,710 |
| Banking | \$1,145,129 |
| Consumer Products | \$989,795 |
| Chemicals | \$1,071,404 |
| Transportation | \$1,463,128 |

Source: Robert Frances Group 2006

| Profit | <u>Impact</u> |
|---------------|---------------|
| of Dov | vntime |

| A Telco | % | Profit 2009 | Profit/Hr | Profit/Min |
|----------|------|-----------------|-----------|------------|
| Wireless | 68% | \$3,000,000,000 | \$342,466 | \$5,708 |
| Cable | 29% | \$1,300,000,000 | \$148,402 | \$2,473 |
| Media | 3% | \$120,000,000 | \$13,699 | \$228 |
| Total | 100% | \$4,420,000,000 | \$504,566 | \$8,409 |

© 2014 IBM Corporation



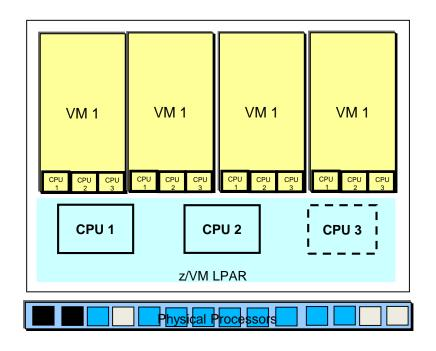
zEnterprise supports concurrent operations during maintenance

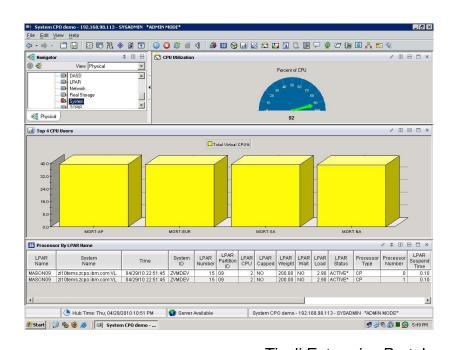
| Capability | zEC12 | x86 |
|------------------------------------|---------------------------|---|
| ECC on Memory Control Circuitry | Transparent While Running | Can recognize/repair soft errors while running; limited ability with hard errors |
| Oscillator Failure | Transparent While Running | Must bring server down to replace |
| Core Sparing | Transparent While Running | Must bring server down to replace |
| Microcode Driver Updates | While Running | Some OS-level drivers can update while running, not firmware drivers; reboot often required |
| Book Additions, Replacement | While Running | Must bring server down |
| Memory Replacement | While Running | Must bring server down |
| Memory Bus Adaptor Replacement | While Running | Must bring server down |
| I/O Upgrades | While Running | Must bring server down to replace (limited ability to replace I/O in some servers) |
| Concurrent Driver Maintenance | While Running | Limited – some drivers replaceable while running |
| Redundant Service Element | 2 per System | "Support processors" can act as poor man's SE, but no redundancy |

Single book systems may not support concurrent memory upgrades



DEMO: Dynamically add processing capacity to z/VM LPAR to handle increased workload... without disruption





Tivoli Enterprise Portal

- Guest VMs run without disruption
- Dynamically add logical processors to z/VM LPAR
- Dynamically add processors shared among LPARs



Today's mainframe – 50 years of continuous innovation...

Virtualization

I/O Subsystem

Parallel Sysplex

Workload Management

Workload Optimization

Security

Reliability



IBM zEnterprise EC12

Now let's look at several new opportunities for zEnterprise workloads...